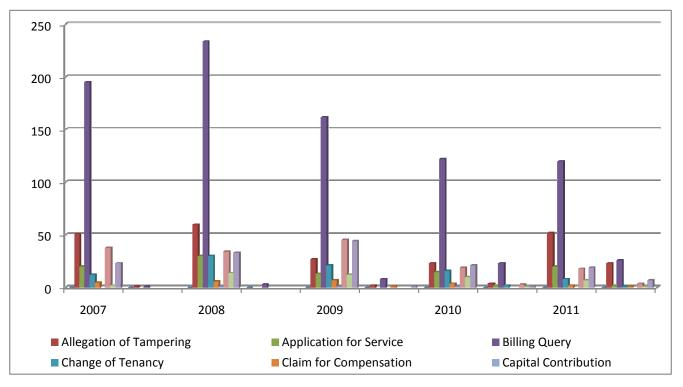
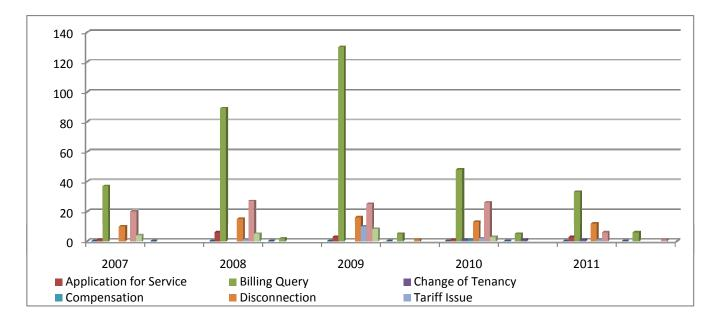
Month	GPL		G	WI	G	ГТ	DIGICEL		
	Rec'd	Closed	Rec'd	Closed	Rec'd	Closed	Rec'd	Closed	
January	31	25	11	11	9	9		_	
February	28	25	11	11	8	8	-	-	
March	36	28	6	6	4	4	-	-	
April	52	45	10	10	5	5	-	-	
May	33	27	11	11	5	5	-	-	
June	35	23	3	2	6	6	-	-	
July	31	7	4	1	3	2	-	-	
Total	246	181	56	52	40	39	-	_	

COMPLAINTS FIGURES AS AT JULY 31, 2011

	2007		2008	2008			2010		2011	
Complaint Category	Rec'd	Active								
Allegation of Tampering	51	1	60		27	2	23	4	52	23
Application for Service	20		30		13		15	2	20	2
Billing Query	195	1	234	3	162	8	122	23	120	26
Change of Tenancy	12		30		21		16	2	8	1
Claim for Compensation	5		6		7	1	4		2	1
Capital Contribution			1		1		1			
Disconnection	38		34		45		19	3	18	4
Tariff Issue	2		14		12		10	1	7	1
Technical Issue	23		33		44	1	21	1	19	7
TOTAL	346	2	442	3	332	12	231	36	246	65

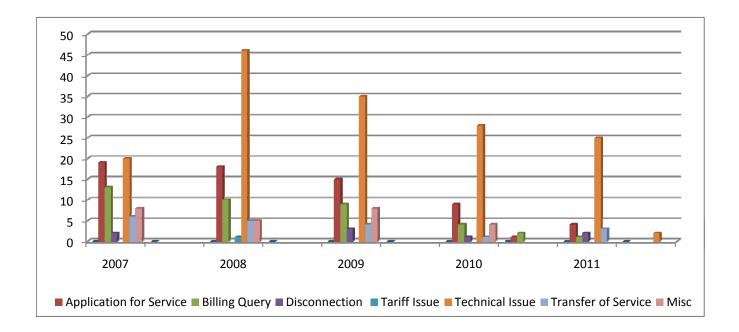


	2007		2008		2009		2010		2011	
Complaint Category	Rec'd	Active								
Application for Service	1		6		3		1		3	
Billing Query	37		89	2	130	5	48	5	33	6
Change of Tenancy							1	1	1	
Compensation							1			
Disconnection	10		15		16	1	13		12	
Tariff Issue			1		10		2		1	
Technical Issue	20		27		25		26		6	1
Misc	4		5		8		3			
TOTAL	72		143	2	192	6	95	6	56	7



	2007		2008	2008		2009		2010				
Complaint Category	Rec'd	Active										
Application for Service	19		18		15		9	1	4			
Billing Query	13		10		9		4	2	1			
Disconnection	2				3		1		2			
Tariff Issue			1									
Technical Issue	20		46		35		28		25	2		
Transfer of Service	6		5		4		1		3			
Misc	8		5		8		4					
TOTAL	68		85		74		47	3	35	2		

COMPLAINT AGAINST GTT AS AT JULY 2011



COMPLAINT AGAINST DIGICEL AS AT JULY 2011

	2007		2008		2009		2010		2011	
Complaint Category	Rec'd	Active								
Billing Query	5		1		1					
Technical Issue	1		2							
Misc					1					
TOTAL	6		3		2					

TOTAL COMPLAINTS RECEIVED AS AT JULY 2011

	2007		2008		2009	2009 2010		2011		
	rec'd	active	rec'd	active	rec'd	active	rec'd	active	Rec'd	Active
GPL	346	2	442	3	332	12	231	36	246	65
GWI	72		143	2	192	6	95	6	56	7
GTT	68		85		74		47	3	35	2
DIGICEL	6		3		2					
TOTAL	492	2	673	5	600	18	373	45	337	74

